

### **COMPASS Research Colloquium 2020**



14<sup>th</sup> Research ColloquiumStatistics NZ6 August 2020



Funded by Performance Based Research Fund Grant

### Zoom In!



#### The entire colloquium is being streamed via zoom:

https://auckland.zoom.us/j/93188682693?pwd=TW5ucnpuVWVSSmFLUmVMalM2aWx1UT09

#### **Etiquette**

- Pop in and out as you please
- Please stay on mute
- Ask questions at any time via chat. We will set aside time at the end of each presentation to answer questions posted.

All presentations are being recorded and we will make them available to download next week.

## Colloquium Programme



**10.15** Introduction to COMPASS – Barry Milne

10.45 Going Straight Home? Housing for people leaving prison – Alice Mills and Cinnamon Lindsay

11.30 Child poverty and health in New Zealand – Barry Milne

12.00 The New Zealand Socio-economic Index (NZSEI) for 2018 – Natalia Boven and Barry Milne

12.30 LUNCH BREAK

13.15 A Better Start National Science Challenge: An update on recent findings – Barry Milne

13.45 Trends in the dispensing of antidepressant medication during pregnancy – Stephanie D'Souza

14.15 Association between birth modality and education outcomes – Eileen Li

**14.45 FINISH** 

The University of Auckland

#### **COMPASS**



Director: Barry Milne

Deputy Director: Nichola Shackleton

Senior Research Fellow: Roy Lay-Yee

Research Fellow: Stephanie D'Souza


Research Associates: Cinnamon Lindsay-Latimer

Data Analysts: Martin von Randow, Eileen Li

Students: Liza Bolton, Natalia Boven, Shu Wang, Charlotte Svardal

Use of Datalab at nearby Public Policy Institute









#### Microsimulation



- 2005-2008 Primary Care in an Aging Society (PCASO)
  - Health Research Council of NZ (HRC)
- 2009-2012 Balance of Care in an Aging Society (BCASO)
  - HRC
- 2009-2013 Modelling the Early Life Course (MELC)
  - Foundation for Research Science and Technology (FRST)
- 2013-2016 Knowledge Laboratory of the Early Life Course
  - Ministry of Business Innovation and Employment (MBIE)
- 2015-2017 New Zealand as a Social Laboratory
  - Royal Society of NZ (RSNZ)
- 2016-2024 Better Start National Science Challenge
  - MBIE






### Whole Population Data Analysis



- 2016-2024 E Tipu E Rea, A Better Start NSC
  - MBIE
- 2017-2020 Child Poverty and Health
  - HRC
- 2019-2022 Informatics for Social Services and Wellbeing
  - MBIE
- 2020-2023 Inequality in service uptake
  - Rockwool Foundation (Denmark)
- 2020-2022 Impact of chronic disease across the life-course
  - MBIE







New Zealand

## Surveys



International Social Survey Programme (ISSP)

2013 – National Identity 2018 – Religion

2014 – Citizenship 2019 – Social Inequalities

2015 – Work 2020 – Environment

2016 – Role of Government 2021 – Health and Healthcare

2017 – Social Networks 2022 – Family and gender roles

New Zealand Election Survey

2011, 2014, 2017, 2020

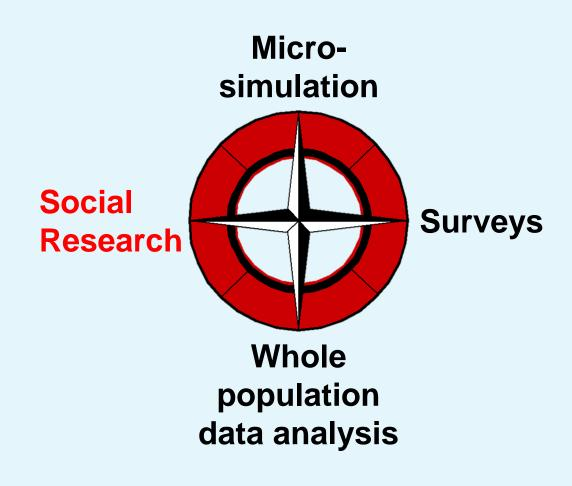
Others

2019 E Tu Whanau Evaluation Survey (MSD)

2020-22 Te Ao Mārama: Disability perspectives of tān whaikaha Māori



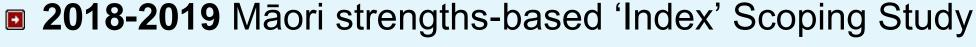




### Social Research Projects



- 2016-2017 Pacific Suicide Morbidity and Mortality
  - HRC
- 2017-2019 Loneliness Across the Life Course
  - Jeanette Crossley Foundation



- MSD
- 2018-2021 Stable Housing and Re-Offending by Ex-Prisoners
  - Marsden Fund (RSNZ)
- 2020 Predicting wellbeing in midlife
  - Dunedin Study



## Colloquium Programme



**10.15** Introduction to COMPASS – Barry Milne

10.45 Going Straight Home? Housing for people leaving prison – Alice Mills and Cinnamon Lindsay

11.30 Child poverty and health in New Zealand – Barry Milne

12.00 The New Zealand Socio-economic Index (NZSEI) for 2018 – Natalia Boven and Barry Milne

12.30 LUNCH BREAK

13.15 A Better Start National Science Challenge: An update on recent findings – Barry Milne

13.45 Trends in the dispensing of antidepressant medication during pregnancy – Stephanie D'Souza

14.15 Association between birth modality and education outcomes – Eileen Li

**14.45 FINISH** 

The University of Auckland