

GESTATIONAL ANTIDEPRESSANT DISPENSING TRENDS IN NEW ZEALAND

STEPHANIE D'SOUZA

Email: s.dsouza@auckland.ac.nz

DISCLAIMER

Access to the data presented was managed by Statistics New Zealand under strict microdata access protocols and in accordance with the security and confidentiality provisions of the Statistics Act 1975. Our findings are not Official Statistics. The opinions, findings, recommendations, and conclusions expressed are those of the researchers, not Statistics NZ.

DEPRESSION

- Disorder characterised by depressed mood, loss of interest and enjoyment, and decreased energy
- WHO-estimated prevalence:
 - 4.4% globally
 - 5.1% females vs. 3.6% males
- Exacerbated during major life events (e.g. pregnancy)
 - Pregnancy prevalence: 7-13%
 - 11.9% in longitudinal Growing Up in New Zealand study



DEPRESSION IN PREGNANCY

- Antidepressants can contribute to treatment
- Concerns about risks to child associated with both gestational depression and antidepressant intake
 - Mixed findings
 - Antidepressants vs gestational depression
 - Gestational depression vs postnatal/later depression

Depression	Antidepressants
Pre-term birth	Pre-term birth
Low birth weight	Low birth weight
Difficult temperaments	Congenital abnormalities incl. heart defects
Later neurocognitive outcomes	Neonatal withdrawal symptoms
Later behaviour and mental health	Neurobehavioural effects
Postpartum depression in mother	Longer term outcomes unclear

DEPRESSION IN PREGNANCY

- For some women, antidepressants may be particularly helpful
- Talk therapy is undoubtedly beneficial, but may be harder to access than medication
- Important to understand:
 - 1. Existing trends (over time and across sociodemographic groups) in antidepressant intake during pregnancy
 - 2. Unmedicated depression how prevalent? Does this vary across sociodemographic groups?
 - 3. Are the risks associated with gestational antidepressant intake greater than risks associated with unmedicated depression?

- Important to understand:
 - 1. Existing trends (over time and across sociodemographic groups) in antidepressant intake during pregnancy
 - 2. Unmedicated depression how prevalent? Does this vary across sociodemographic groups?
 - 3. Are the risks associated with gestational antidepressant intake greater than risks associated with unmedicated depression?
- Are we seeing changes over time? Is it getting more prevalent?
- Are we seeing differences across sociodemographic groups?
 - Might demonstrate issues with access

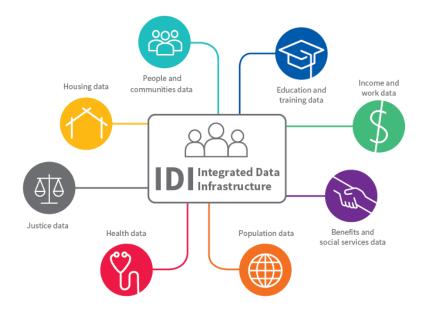
- Important to understand:
 - I. Existing trends (over time and across sociodemographic groups) in antidepressant intake during pregnancy
 - 2. Unmedicated depression how prevalent? Does this vary across sociodemographic groups?
 - 3. Are the risks associated with gestational antidepressant intake greater than risks associated with unmedicated depression?
- Are many women who are experiencing depression not receiving medication?
- Differences by sociodemographic groups may further indicate a vulnerable group with access difficulties

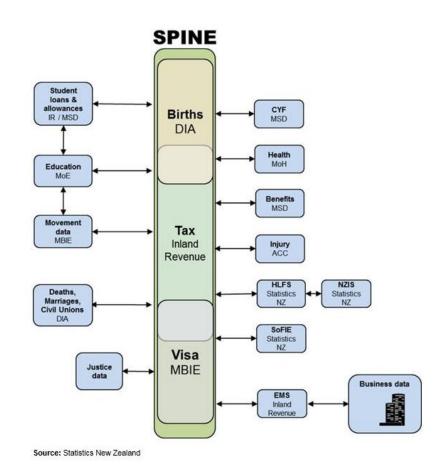
- Important to understand:
 - I. Existing trends (over time and across sociodemographic groups) in antidepressant intake during pregnancy
 - 2. Unmedicated depression how prevalent? Does this vary across sociodemographic groups?
 - 3. Are the risks associated with gestational antidepressant intake greater than risks associated with unmedicated depression?
- Are there risks associated with antidepressant intake/unmedicated depression relative to those not taking medication or experiencing depression? Does the risk differ between those on antidepressants compared to those with unmedicated depression?
 - Birth outcomes and longer term cognitive, behavioural and mental health outcomes

- Important to understand:
 - 1. Existing trends (over time and across sociodemographic groups) in antidepressant intake during pregnancy
 - 2. Unmedicated depression how prevalent? Does this vary across sociodemographic groups?
 - 3. Are the risks associated with gestational antidepressant intake greater than risks associated with unmedicated depression?

THE INTEGRATED DATA INFRASTRUCTURE

- Data Source: Statistics New Zealand Integrated Data Infrastructure (IDI)
 - Large database of de-identified administrative and survey data.
 - Linked at the individual level
 - Can connect information about a person across different sources





SAMPLE

- All resident New Zealand women who gave birth, taken for each fiscal year between 1st July 2007 and 30th June 2018.
 - Identified via Department of Internal Affairs birth records
 - Estimated approximate date of conception based on gestational age at birth

Fiscal year	N
2007/08	60,843
2008/09	60,390
2009/10	61,323
2010/11	60,105
2011/12	58,674
2012/13	57,642
2013/14	55,947
2014/15	55,848
2015/16	55,713
2016/17	56,142
2017/18	55,194

ANTIDEPRESSANTS

Obtained from the Ministry of Health community pharmaceutical dispensing collection

Selective serotonin re-uptake inhibitors (SSRIs)

Monoamine oxidase inhibitors (MAOIs)

Serotonin & noradrenaline re-uptake inhibitors (SNRIs)

Tricyclic antidepressants (TCAs)

Tetracyclic antidepressants (TeCA)

Noradrenergic & specific serotonergic antidepressants (NaSSAs)

DATA ANALYSIS

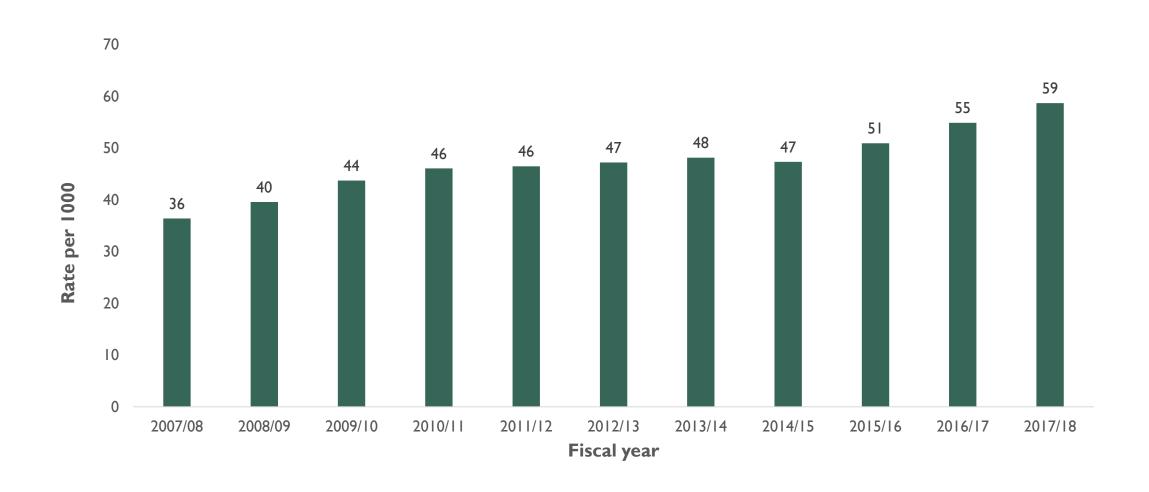
Data analysis: Dispensing for each fiscal year

 $\frac{\text{Number with one or more dispensing}}{\text{Total number in resident pregnant population}} \, x \, \, 1000$

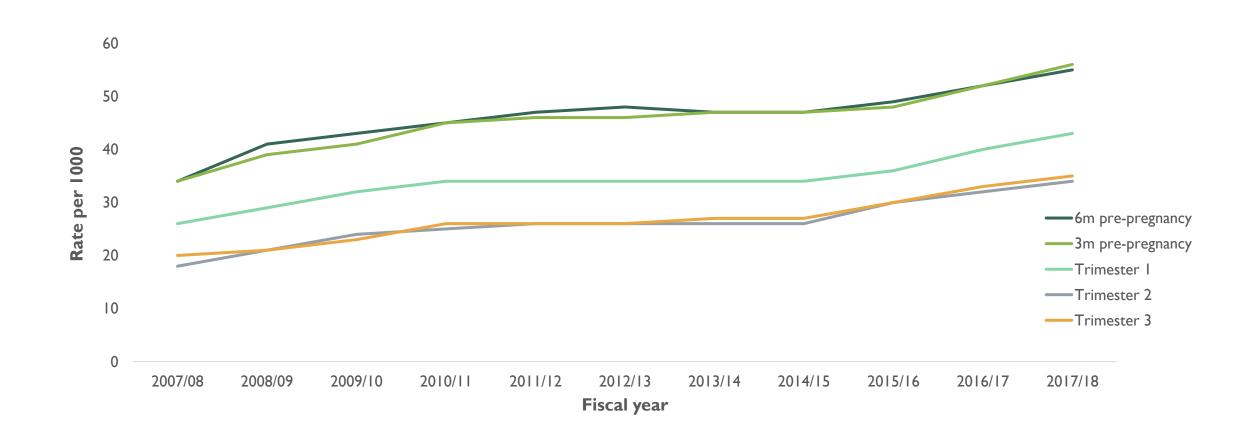
Prevalence also calculated for:

Each trimester, 3m and 6m pre-pregnancy, age groups, ethnicity (total response), 2013 NZDep quintiles and medication type.

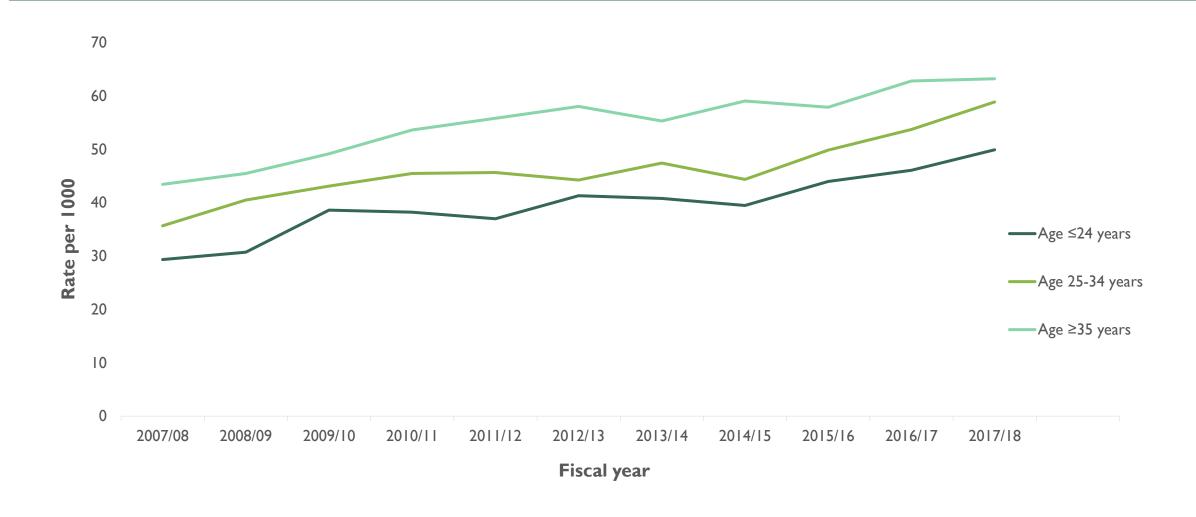
DISPENSING PREVALENCE BY FISCAL YEAR



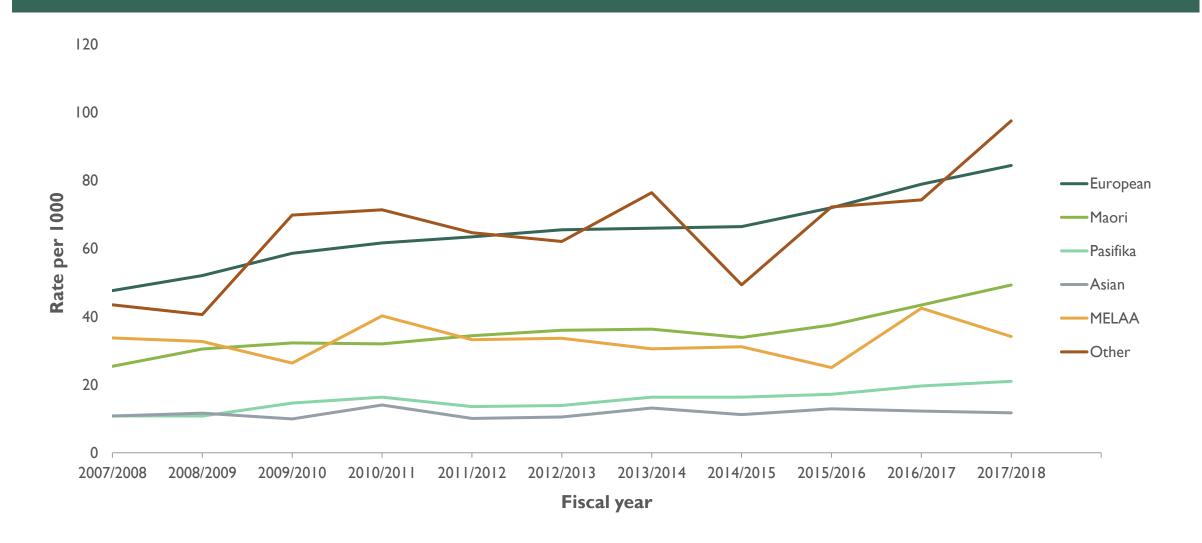
DISPENSING PREVALENCE BY TRIMESTER



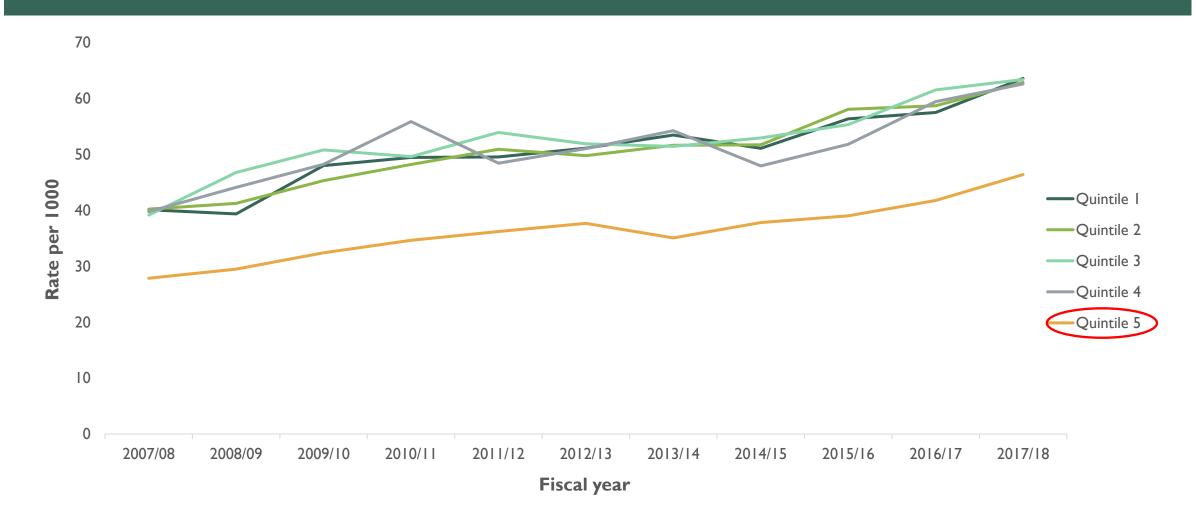
DISPENSING PREVALENCE BY AGE



DISPENSING PREVALENCE BY ETHNICITY



DISPENSING PREVALENCE BY NZDEP2013 QUINTILES



PREVALENCE BY MEDICATION TYPE (PER 1000)

Fiscal year	SSRI	SNRI	TCA	NaSSA
2007/08	30.4	1.7	5.5	s
2008/09	32.6	2.3	6.3	s
2009/10	35.4	2.8	6.8	S
2010/11	37.1	3.6	7.2	0.1
2011/12	37.4	3.8	7.4	0.3
2012/13	37.6	4.1	7.2	0.2
2013/14	38.6	4.5	7.0	0.3
2014/15	36.9	5.3	7.1	0.4
2015/16	40.4	5.7	7.2	0.5
2016/17	43.3	7.0	7.0	0.8
2017/18	46.4	7.1	7.3	1.2

Note: s = suppressed; MAOIs and TeCA prevalence not shown due to suppression from very low counts

COMPARISON WITH OTHER COUNTRIES

New Zealand	Other countries
Increased reliance on antidepressants during pregnancy • 3.6% to 5.9%	Increased reliance on antidepressants during pregnancy • Denmark: 0.2% to 3.2% • US: 2% to 7.6%
 SSRIs dominant antidepressant ~80% of women who received a dispensing 	 SSRIs dominant antidepressant UK: 80% Denmark: 88.7%

COMPARISON WITH OTHER COUNTRIES

New Zealand	Other countries
 Cessation during pregnancy 2017/18 - ~5.5% pre-pregnancy to 4.3% in trimester 1 	 Cessation during pregnancy Canada: 6.6% (study population prior to pregnancy) vs. 3.7% (first trimester)
Decreased prevalence following trimester 1 • 2017/18 – 4.3%, 3.5% and 3.5%	 Decreased prevalence following trimester 1 Canada: 3.7%, 1.6% and 1.1% Netherlands: 2.0%, 1.8% and 1.8% US: 5.1%, 3.8% and 4.1%

SOCIODEMOGRAPHIC DIFFERENCES

- Younger women and those from most deprived areas have the lowest dispensing prevalence
 - Younger age and low SES are risk factors for antenatal depression
 - Lower dispensing prevalence reflecting barriers to accessing medication?
- Highest dispensing prevalence in NZ Europeans
 - NZ Europeans are less likely to experience serious depressive symptoms or mood disorders during pregnancy relative to all other ethnic groups
 - Could reflect differences in access to healthcare or cultural differences in treatment and perception of depression
- Bowden et al. (2019) observed similar ethnicity and deprivation differences in antidepressant dispensing in NZ youth

NEXT STEPS

- I. Existing trends (over time and across sociodemographic groups) in antidepressant intake during pregnancy
- 2. Unmedicated depression how prevalent? Does this vary across sociodemographic groups?
- 3. Are the risks associated with gestational antidepressant intake greater than risks associated with unmedicated depression?
- The IDI is based on service use
 - Not great for evaluating soft measures (e.g. symptoms) and biased in favour of those who use services
 - No GP information
- Needs to be supplemented with data sources that provide this information
 - Representative surveys/longitudinal studies

NEXT STEPS: GROWING UP IN NEW ZEALAND STUDY

- 1. Look at sociodemographic differences in antidepressant intake during pregnancy
 - Do they align with what we're seeing in the population
- 2. What proportion are experiencing unmedicated depression?
 - Edinburgh Postnatal Depression Scale screen for antenatal and postnatal depression
 - Previous research with this study has identified that younger mothers, non-European mothers and those from low income
 homes are more likely to be experiencing depression in pregnancy
- 3. Are there differences in the risk of adverse child outcomes between women with unmedicated depression compared to women on antidepressants?
 - Birth outcomes, cognition, behaviour, mental health

CHILD OUTCOMES



Antenatal

Birthweight

Pre-term birth



2 years

Behaviour (SDQ)



54 months

Behaviour (SDQ)

Receptive language (Adapted PPVT-III)

Early literacy (DIBELS letter naming fluency)

Executive control (Luria hand clap task)



8 years

Behaviour (SDQ)

Emotion, cognition, and motor abilities (NIH toolbox)

Anxiety (PROMIS)

Depression (CES-DC)

ADDITIONAL POINTS

- Not everyone may WANT to be on medication
 - Individual preferences
 - Ethnic and cultural backgrounds may influence treatment choice
- This is not to diminish the massive importance of talk therapy
 - This can be expensive and difficult to access as a long-term option for some women
- This research can hopefully inform treatment options for women who find antidepressants helpful but are worried about risks to their child

ACKNOWLEDGEMENTS

- Charlotte Svardal
- Professor Karen Waldie
- A Better Start National Science Challenge team
- Public Policy Institute
- Stats NZ







QUESTIONS

